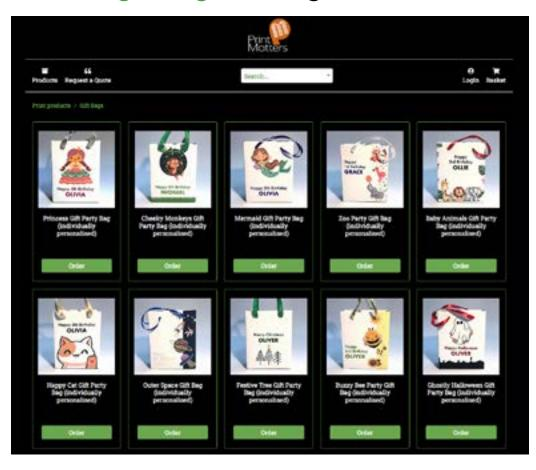
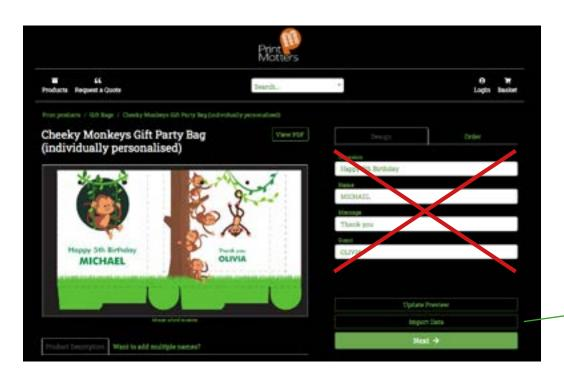
Welcome to Printmatter's Online Storefront

Multible gift bag ordering instruction:



Each Party bag is customisable

Choose one you like to start your order



How to create multible bags using a spreasheet

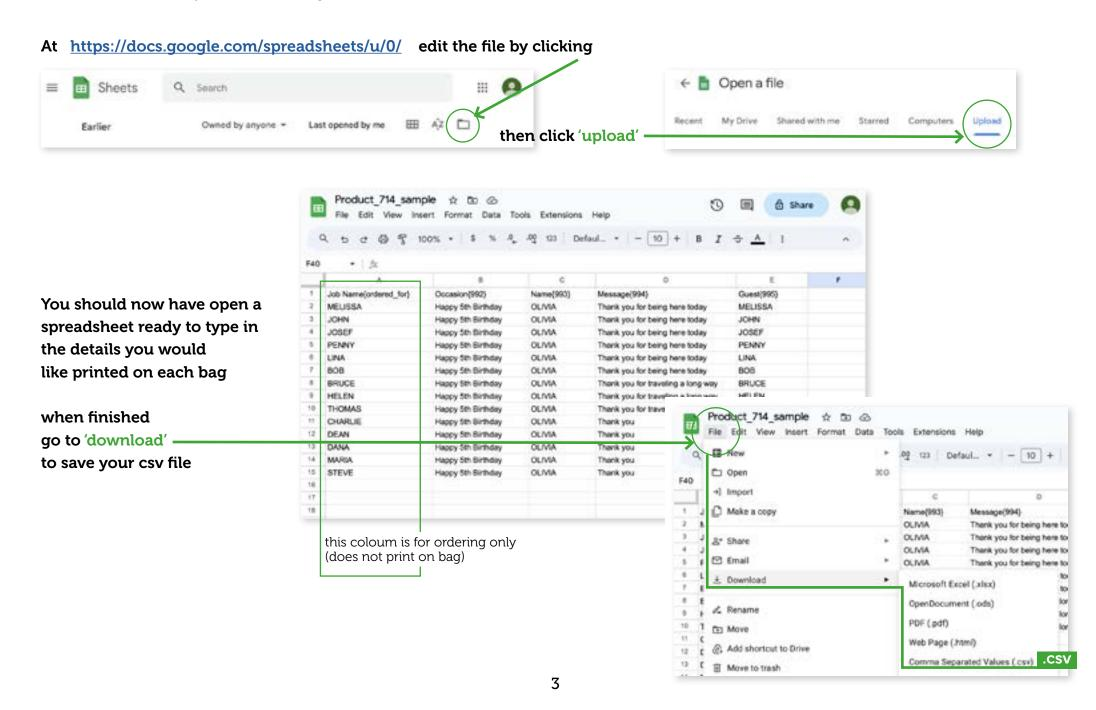
click 'import data' to continue

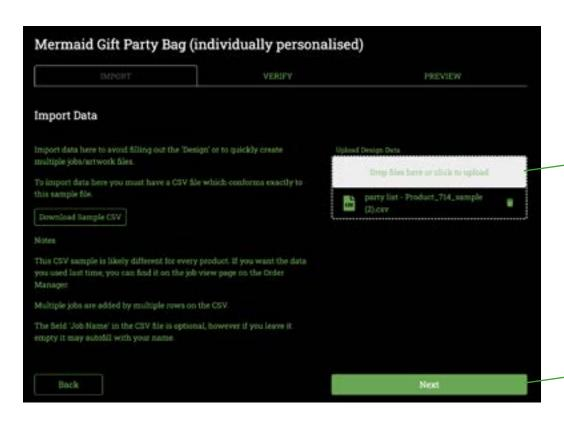


Then click
'Download Sample CSV'
to Download the Product_XXX_sample.csv file

To open the Sample.csv file go to https://docs.google.com/spreadsheets/u/0/ (preferred software)

NOTE: older software may cause error messages.





Back at your order page click 'Upload data' to import the csv file you just created

Then click 'Next'

Job Name(ordered_for)	Occasion (992)	Name@903	Message(794)	Goest(994)
Melinos	Happy 4th Birthday	Daisy	Third, you	Melinia
Gabrielle.	Happy 40s Birthday	Dany	Think you	Cabrielle
Kiete	Huppy 4th Birthday	Danny	Think yes	Kate
Anji -	Happy 4th Birthday	Delay	Think you	Anji
trice	Happy 4th Birthday	Detay	Think you	Irma
Victoria	Happy 8th Birthday	Aginy	Thank you	Victoria
Axey	Happy 4th Barthday		Third you	Amy
Chastelle	Hay a Mira of	Shelay	Thank you	Chartelle
Jenny	His vith others	Debty	Thank you	Jenny
Lynn.	Happy Ath Birthday	Delay	Thank you	Lynn
itagley	Happy 4th Birthday	Daisy	Therk you	Harpley
blandy	Happy 4th Birthday	Delay	Thesk you	Mandy
Hanna	Happy #th Nirthday	Deby	Thank yes	Hanna

Here you have a chance to make any last minite alterations to your wording
Then click 'Next' to choose the ribon and text colours



Choose the ribbon and text colour you would like (NOTE: the preview will not update)

Then click 'Add to Basket'



When you have added all the products you require Click 'Next' to add your payment and delivery info.